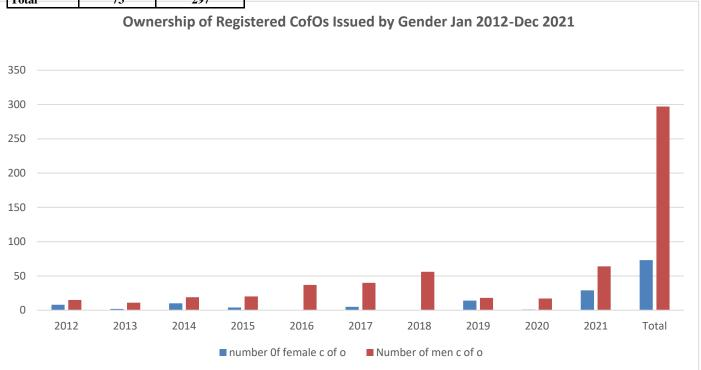


STATISTICS OF CERTIFICATE OF OCCUPANCY ISSUED BY THE TARABA STATE BUREAU FOR LANDS, & SURVEY, JALINGO

CERTIFICATE OF OCCUPANCY (CofO) ISSUED BY THE BUREAU FROM JANUARY 2012 TO 31ST DECEMBER,2021								
Descriptio n Year	Total number of CofOs Registered	Number of CofOs Digitized and Indexed in a digitized archive	Number of undigitize d CofOs	Number of Females issued with CofOs	Number of Males Issued with CofO	Number of Joint ownership (males & females		
2012	26	0	0	8	15	3		
2013	15	0	0	2	11	2		
2014	34	0	0	10	19	5		
2015	26	0	0	4	20	2		
2016	37	0	0	0	37	0		
2017	45	0	0	5	40	0		
2018	56	0	0	0	56	0		
2019	32	0	0	14	18	0		
2020	18	0	0	1	17	0		
2021	103	103	103	29	64	10		
Total	392	103	103	73	297	22		



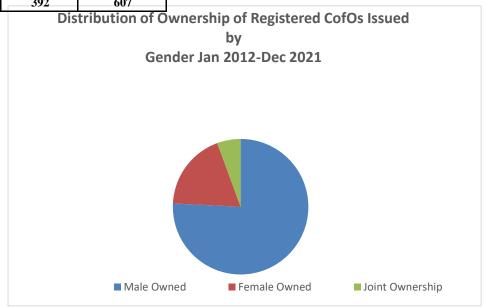
Descriptio n Year	Number of Females issued with CofOs	Number of Males Issued with CofO
2012	8	15
2013	2	11
2014	10	19
2015	4	20
2016	0	37
2017	5	40
2018	0	56
2019	14	18
2020	1	17
2021	29	64
Total	73	297





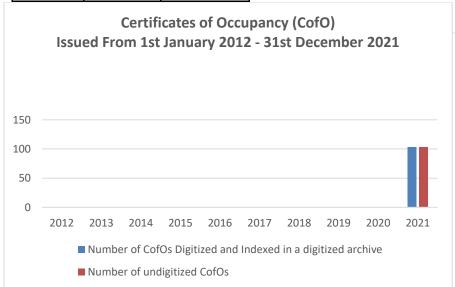
STATISTICS OF CERTIFICATE OF OCCUPANCY ISSUED BY THE TARABA STATE BUREAU FOR LANDS, & SURVEY, JALINGO

Ownership of Registered CofOs Issued by							
Gender							
O	Number of CofO Issued						
Ownership Type	1st Jan 2012 - 31st Dec 2021	1st January 2022 - Sept 2022					
		126					
Male Owned	297						
Female	73	48					
Owned							
Joint	22	67					
Ownership							
Total	392	607					





Descriptio n Year	Number of CofOs Digitized and Indexed in a digitized archive	Number of undigitize d CofOs
2012	0	0
2013	0	0
2014	0	0
2015	0	0
2016	0	0
2017	0	0
2018	0	0
2019	0	0
2020	0	0
2021	103	103
Total	103	103



ISSUED BY BUREAU FOR LANDS & SURVEY DONGA ROAD,

14TH NOV,2023 CALL 08035215032 OR Email tarabagis1@gmail.com Signed: Permanent Secretary,